8

Fun with Numbers



Learning numbers from 21 to 99

Write 21 to 30

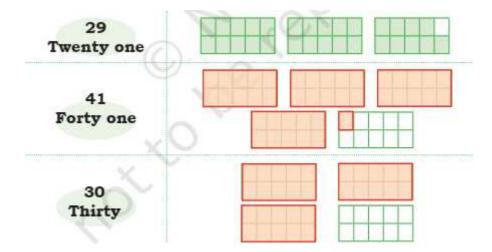


Number 31 to 50

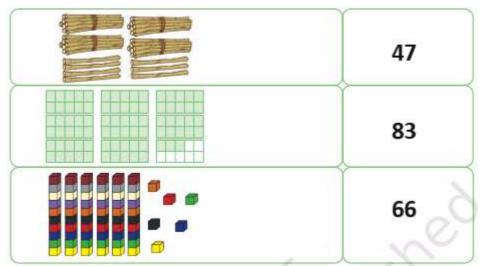
Count and write the numbers.



Fill up the tens frames to show the number. One has already been done for you.




Numbers from 51 – 99 Count and write the numbers.



Make a slide and ladder game by filling the missing numbers.

100	99	98	97	96	95	94	93	92	91
81	82	83	84	85	86	87	88	89	90
80	79	78	77	76	75	74	73	72	71
61	62	63	64	65	66	67	68	68	70
60	59	58	57	56	55	54	53	52	51
41	42	43	44/	45	466	47	48	49	50
40	39	38	87	36	35	34	33	32	31
21	22	23	24	25	26	27	28	29	30
20	19	18	17	16	15	14	13	12	11
1	2	3	4	5	6	7	8	9	10

Look at the Picture



A. Observe and discuss what is happening in the picture.

Ans: The picture shows the tribal people doing doing their daily work as well as some kids playing.

B. What are the different things which you see in the given picture?

Ans: People, dog, birds, trees, hut, bullock cart, pot, sun.

C. How many houses are there?

Ans: There is one house.

D. How many people are there in the picture?

Ans: There are 9 people.

E. Guess how many lines are used to draw the leaves of a tree.

Ans: 10 lines are drawn on each branch, there are total 100 lines representing leaves.

F. Do you know the special name for this type of painting?

Ans: It is called Warli paintings.

G. Which part of India is famous for 'Warli' painting?

Ans: Maharashtra